





A glance up at the ceiling says more than a thousand words. It's here that the TRILUX Inplana and Onplana LED downlights exhibit pleasant, uniform light emission – the very first glare-reduced planar light in the downlight sector. The energy-efficient luminaires blend into any interior thanks to their modern, purist design, enabling light and the architecture itself to come to the fore. Installed flush to the ceiling, the downlights emphasise a concise, clean ceiling appearance, with the standard version slightly illuminating the ceiling with indirect light components. The luminaires are also suitable for wall mounting thanks to minimised direct glare, thus expanding designing flexibility and because big ideas often don't need a lot of room, the luminaires have an especially flat design.



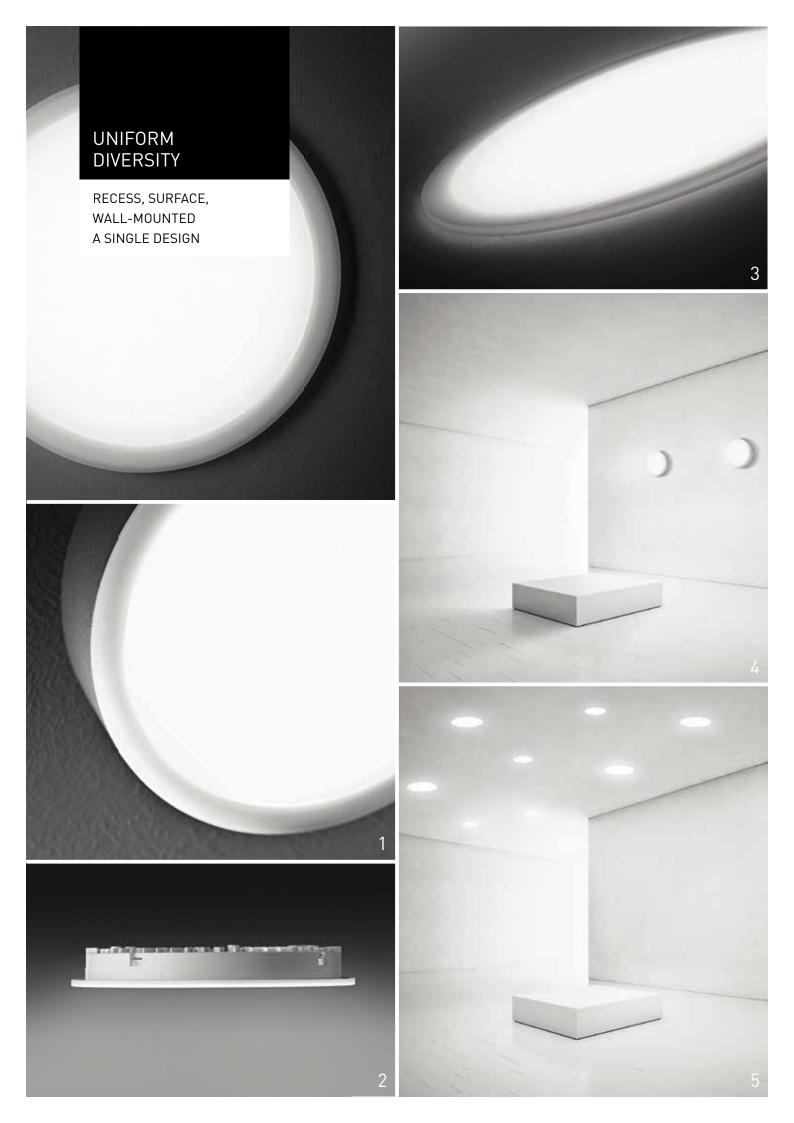


Discussion with Frank Nürnberger (Product Manager)

How is it possible to transfer the major trend of planar, visible light into the world of downlights? Well, that was the first question I asked myself. We knew we could achieve an ultra-flat form due to our approach of illuminating a wide-area diffuser with a wide distribution light source. Suddenly many additional possibilities presented themselves which could never have been possible with conventional reflector technology:

- Minimal recess depths
- A particularly flat surface-mounted version
- Reduced luminance levels that even enable wall-mounting

We aimed to design a downlight with a completely purist appearance to support modern architecture and with that in mind we developed a superimposed optical system enabling all joints in the horizontal plane to be eliminated. Various plaster frames were also used to achieve a wholly uniform ceiling appearance and lastly, to achieve standard-compliant office lighting, we gave the range a second, extremely high-performance optical system... All in all – radiance to get excited about!



1 Product diversity – the right light for any lighting situation

The luminaires are available in two sizes with two optical systems and three luminous flux levels (1,000 lm, 2,000 lm and 3,000 lm). With glare reduction in accordance with UGR19, the Inplana and Onplana LED are also suitable for the standard-compliant lighting of computer screen workstations. As a result, wide-ranging and individual lighting concepts can be achieved with a single product family and one overall design.

2 A flat design – for low intermediate ceiling spaces

The extremely flat Inplana downlight with external control unit is even suitable for intermediate ceiling spaces of only 35 mm, thereby fitting into almost any ceiling. With a 60 mm construction height, the Onplana surface-mounted version is flatter than ever.

3 Planar light – perfect (light) atmospheres


With their special construction form, Inplana and Onplana LED offer possibilities which were not previously possible with conventional reflector downlights. With the slightly surface-mounted version, the optical system with diffuser disc overlaps the luminaire mounting ring to create pleasant ceiling illumination. The result is unique: diffuse, uniform light that attractively displays ceilings and rooms.

4 New options – the first downlights for ceilings and walls

The surface-mounted and recessed downlights feature pleasant, minimised luminance and uniform, wide-area light emission. This means the downlights can be installed not only in ceilings but also into or on walls, offering increased designing flexibility.

5 Simply attractive – the flexible adaptation artist

With their simple, highly flexible design, the Inplana and Onplana LED downlights blend perfectly into interiors and confidently fulfil their lighting tasks. The Inplana LED downlight can be integrated into the ceiling without trim using various plaster frames to give especially clean, uniform ceiling appearances.





Timeless sophistication

When it comes to attractively illuminating sophisticated architecture in compliance with standards, the Inplana and Onplana downlights score on two points – with highly homogeneous light and a timeless, adaptable design.

A photometric highlight

Inplana and Onplana's low levels of direct glare open up new application options. Wall mounting is now possible for the first time with a downlight and the luminaires emit discreet ceiling illumination via the attached optical system.

An adaptable design

Thanks to their purist appearance, the luminaires are highly adaptable. Installed flush into the ceiling, the luminaires take on a highly discreet appearance and let light and architecture take centre stage.



Microprisms for VDU workstations

Thanks to high glare reduction, the downlights with microprismatic covers are suitable for the standard-compliant illumination of computer screen workstations. These luminaires comply with glare reduction in accordance with UGR19 and EN 12464-1.




Opal cover for general applications

Downlights with a frosted cover emit pleasant and uniform illumination for general lighting tasks such as corridors, stairways and conference rooms.



Unique optic for maximum visual comfort

Special Inplana and Onplana versions provide maximum glare reduction for standard-compliant lighting to UGR19 and EN12464-1 – and with double the luminous flux per square metre compared to standard planar luminaires. This lumen output is achieved with a special reflector that combines a swarm of primary reflectors with a diffuser disc and microprisms.



THE PORTFOLIO

SIMPLY EXPLAINED

INPLANA C07/C09 OTA···

Recessed downlight for plasterboard ceiling openings. Tool-free ceiling installation via rapid-mounting catches. Ceiling thickness 10 - 25 mm. LED degradation L80, service life $\geq 50,000$ operating hours. Luminaire body of die-cast aluminium, powder-coated white. Uniformly illuminated diffuser optics. Increased lighting comfort via decorative ceiling illumination. Completely harmonious light effect due to uniformly illuminated light emission. With mainly direct light distribution.

...C07...Ceiling cut-out Ø 215 mm, recess depth ≥ 36 mm...C09...Ceiling cut-out Ø 300 mm, recess depth ≥ 36 mm...OTA22...Cover of translucent PMMA, UGR22

...OTA22... Cover of translucent PMMA, UGR22 ...OTA25... Cover of translucent PMMA, UGR25 ...1000... Luminaire luminous flux ~1,000 lm ...2000... Luminaire luminous flux ~2,000 lm ...3000... Luminaire luminous flux ~3,000 lm

•••830••• Colour rendering index Ra > 80, colour temperature 3,000 K
•••840••• Colour rendering index Ra > 80, colour temperature 4,000 K

•••ET••• With external electronic transformer, switchable

••• ETDD••• With external electronic transformer, digitally dimmable (DALI)

Ordering example: Inplana C07 OTA22 1000-840 ET 01

INPLANA C07/C09 CDP···

Recessed downlight for plasterboard ceiling openings. Tool-free ceiling installation via rapid-mounting catches. Ceiling thickness 10 - 25 mm. LED degradation L80, service life $\geq 50,000$ operating hours. Luminaire body of die-cast aluminium, powder-coated white. Uniformly illuminated diffuser optics. Increased lighting comfort via decorative ceiling illumination. Completely harmonious light effect due to uniformly illuminated light emission. With mainly direct light distribution.

...C07...Ceiling cut-out Ø 215 mm, recess depth ≥ 36 mm...C09...Ceiling cut-out Ø 300 mm, recess depth ≥ 36 mm

...CDP19... With primary reflector and highly efficient CDP microprisms

Direct glare limitation in accordance with UGR ≤19 Suitable for VDU screens according to EN 12464-1


•••1000••• Luminaire luminous flux ~1,000 lm
•••2000••• Luminaire luminous flux ~2,000 lm

•••830••• Colour rendering index Ra > 80, colour temperature 3,000 K
•••840••• Colour rendering index Ra > 80, colour temperature 4,000 K

•••ET··· With external electronic transformer, switchable

•••ETDD••• With external electronic transformer, digitally dimmable (DALI)

Ordering example: Inplana C09 CDP19 2000-830 ETDD 01



ONPLANA D07/D09 OTA···

Surface-mounted downlight for wall and ceiling mounting. LED degradation L80, service life $\geq 50,000$ operating hours. Luminaire body of diecast aluminium. Uniformly illuminated diffuser optics. Increased lighting comfort via decorative ceiling illumination. Completely harmonious light effect due to uniformly illuminated light emission. With mainly direct light distribution.

•••**D07**··· Luminaire diameter Ø 234 mm, luminaire height 60 mm
•••**D09**··· Luminaire diameter Ø 316 mm, luminaire height 60 mm

...OTA22...
 ...OTA25...
 ...T000...
 ...Luminaire luminous flux ~1,000 lm
 ...Luminaire luminous flux ~2,000 lm
 ...Luminaire luminous flux ~3,000 lm
 ...Luminaire luminous flux ~3,000 lm


•••830••• Colour rendering index Ra > 80, colour temperature 3,000 K
•••840••• Colour rendering index Ra > 80, colour temperature 4,000 K

•••ET••• With external electronic transformer, switchable

••• ETDD••• With external electronic transformer, digitally dimmable (DALI)

...01......26...Colour of textured paint white.Colour of textured paint anthracite.

Ordering example: Onplana D07 OTA22 1000-840 ET 01



ONPLANA D07/D09 CDP···

Surface-mounted downlight for wall and ceiling mounting. LED degradation L80, service life $\geq 50,000$ operating hours. Luminaire body of diecast aluminium. Uniformly illuminated diffuser optics. Increased lighting comfort via decorative ceiling illumination. Completely harmonious light effect due to uniformly illuminated light emission. With mainly direct light distribution.

•••D07••• Luminaire diameter ∅ 234 mm, luminaire height 60 mm
•••D09••• Luminaire diameter ∅ 316 mm, luminaire height 60 mm
•••CDP19••• With primary reflector and highly efficient CDP microprisms

Direct glare limitation in accordance with UGR ≤19 Suitable for VDU screens according to EN 12464-1

•••1000••• Luminaire luminous flux ~1,000 lm •••2000••• Luminaire luminous flux ~2,000 lm

•••830••• Colour rendering index Ra > 80, colour temperature 3,000 K
•••840••• Colour rendering index Ra > 80, colour temperature 4,000 K

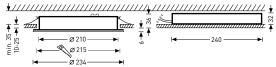
•••ET••• With external electronic transformer, switchable

With external electronic transformer, digitally dimmable (DALI)
 Colour of textured paint white
 Colour of textured paint anthracite

Ordering example: Onplana D09 CDP19 2000-830 ETDD 26

Inplana – planar recessed downlights with microprisms, construction size \cdots C07 \cdots





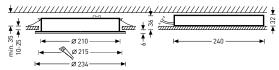




Reference	TOC	···ETDD	···ET	- ^ -	EEC	W	≈kg
• Inplana C07 CDP19 1000-83001	64 549	51	40	1,000 lm	A++/A+/A	9.5	1.3
Inplana C07 CDP19 1000-84001	64 548	···51	40	1,100 lm	A++/A+/A	9.5	1.3
						 IK02/0. 	.2 J 650° C

Inplana – planar recessed downlights with semi-specular optic, construction size ···C07···





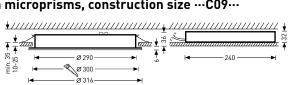


X		ϵ	IP20/IP54 on room side
----------	--	------------	------------------------

Reference	тос	···ETDD	···ET	- <u> </u> - -	EEC	W	≈kg
• Inplana C07 OTA22 1000-83001	64 547	51	40	1,200 lm	A++/A+/A	9.5	1.3
Inplana C07 OTA22 1000-84001	64 546	51	40	1,200 lm	A++/A+/A	9.5	1.3
Inplana C07 OTA25 2000-83001	64 551	51	40	1,900 lm	A++/A+/A	15	1.3
Inplana C07 OTA25 2000-84001	64 550	51	40	2,000 lm	A++/A+/A	15	1.3
						 IK02/0. 	2 J 650° C

Inplana – planar recessed downlights with microprisms, construction size \cdots C09 \cdots





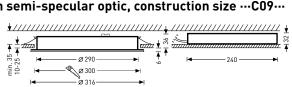




Reference	TOC	···ETDD	···ET	- ∴ -	EEC	W	≈kg
• Inplana C09 CDP19 2000-83001	64 555	51	40	1,700 lm	A++/A+/A	18	1.7
Inplana C09 CDP19 2000-84001	64 554	51	40	1,800 lm	A++/A+/A	18	1.7
						• IK02/0	0.2 J 650° C

Inplana – planar recessed downlights with semi-specular optic, construction size ···C09···





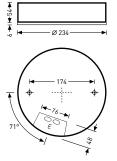


	Ø₽.	C€	IP20/IP54 on room side
122		••	11 ZU/11 J4 U11 1 UU111 Side

Reference	TOC	···ETDD	···ET	- ∴ -	EEC	W	≈kg
• Inplana C09 OTA22 2000-83001	64 553	51	40	1,900 lm	A++/A+/A	18	1.7
Inplana C09 OTA22 2000-84001	64 552	51	40	2,000 lm	A++/A+/A	18	1.7
Inplana C09 OTA25 3000-83001	64 557	···51	40	3,000 lm	A++/A+/A	28	1.7
Inplana C09 OTA25 3000-84001	64 556	51	40	3,100 lm	A++/A+/A	28	1.7
						 IK02/0 	.2 J 650° C

Onplana – surface-mounted downlights with microprisms, construction size ···D07···, textured paint white



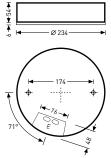




Reference	тос	···ETDD	···ET	- :\parallel{\parall	EEC	W	≈kg
• Onplana D07 CDP19 1000-83001	64 575	51	40	1,100 lm	A++/A+/A	10	1.9
Onplana D07 CDP19 1000-84001	64 573	···51	40	1,100 lm	A++/A+/A	10	1.9
-						 IKN2/N 	2 L 650° C

Onplana – surface-mounted downlights with microprisms, construction size ···D07···, textured paint anthracite





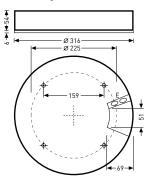


		Ø₽.	(CE	IP40
---------	---------	-----	----------	--	----	------

Reference	тос	···ETDD	···ET	-∴:	EEC	W	≈kg
Onplana D07 CDP19 1000-83026	64 576	51	40	1,100 lm	A++/A+/A	10	1.9
Onplana D07 CDP19 1000-84026	64 574…	51	40	1,100 lm	A++/A+/A	10	1.9

Onplana – surface-mounted downlights with microprisms, construction size ···D09···, textured paint white





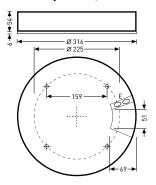




Reference	тос	···ETDD	···ET	- <u> </u> - -	EEC	W	≈kg
• Onplana D09 CDP19 2000-83001	64 587	51	40	1,700 lm	A++/A+/A	18	2.7
Onplana D09 CDP19 2000-84001	64 585	51	40	1,800 lm	A++/A+/A	18	2.7
						 IKU2/U 	2 L 450°C

Onplana – surface-mounted downlights with microprisms, construction size ···D09···, textured paint anthracite





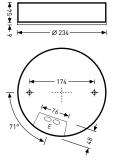


Z	(Œ	IP40
1257	_	_	•	11 40

	···ETDD	···ET	杂	EEC	W	≈kg
64 588	51	40	1,700 lm	A++/A+/A	18	2.7
64 586…	51	40	1,800 lm	A++/A+/A	18	2.7
-				64 588··· ··· 51 ···40 1,700 lm	64 588··· ••• 51 •••40 1,700 lm A++/A+/A	64 588··· ···51 ···40 1,700 lm A++/A+/A 18

Onplana – surface-mounted downlights with semi-specular optic, construction size ···D07···, textured paint white





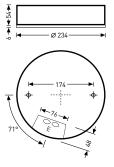


Reference	тос	···ETDD	···ET	-∳-	EEC	W	≈kg
• Onplana D07 OTA22 1000-83001	64 571	51	40	1,200 lm	A++/A+/A	9.5	1.9
Onplana D07 OTA22 1000-84001	64 569	···51	40	1,300 lm	A++/A+/A	9.5	1.9
Onplana D07 OTA25 2000-83001	64 579	51	40	2,000 lm	A++/A+/A	16	1.9
Onplana D07 OTA25 2000-84001	64 577	···51	40	2,100 lm	A++/A+/A	16	1.9

• IK02/0.2 J 650° C

Onplana – surface-mounted downlights with semi-specular optic, construction size \cdots D07..., textured paint anthracite







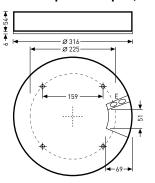
⋘ ♠ (€ 1P40

64 572	51	40	1,200 lm	A++/A+/A	9.5	1.9
64 570	51	40	1,300 lm	A++/A+/A	9.5	1.9
64 580	51	40	2,000 lm	A++/A+/A	16	1.9
64 578	51	40	2,100 lm	A++/A+/A	16	1.9
	64 570··· 64 580···	64 570··· ··· 51 64 580··· ··· 51	64 570··· ···51 ····40 64 580··· ···51 ····40	64 570··· •••51 •••40 1,300 lm 64 580··· •••51 •••40 2,000 lm	64 570··· ••51 •••40 1,300 lm A++/A+/A 64 580··· ••51 •••40 2,000 lm A++/A+/A	64 570··· ••51 •••40 1,300 lm A++/A+/A 9.5 64 580··· ••51 •••40 2,000 lm A++/A+/A 16

• IK02/0.2 J 650° C

Onplana – surface-mounted downlights with semi-specular optic, construction size ···D09···, textured paint white







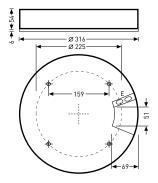


Reference	тос	···ETDD	···ET	- A -	EEC	W	≈kg
• Onplana D09 OTA22 2000-83001	64 583	51	40	1,900 lm	A++/A+/A	18	2.7
Onplana D09 OTA22 2000-84001	64 581	51	40	2,000 lm	A++/A+/A	18	2.7
Onplana D09 OTA25 3000-83001	64 591	51	40	3,000 lm	A++/A+/A	28	2.7
Onplana D09 OTA25 3000-84001	64 589…	51	40	3,100 lm	A++/A+/A	28	2.7

• IK02/0.2 J 650° C

Onplana – surface-mounted downlights with semi-specular optic, construction size \cdots D09..., textured paint anthracite







W	ØE	(ϵ	IP40

Reference	TOC	···ETDD	···ET	- <u>A</u> -	EEC	W	≈kg
• Onplana D09 OTA22 2000-83026	64 584	51	40	1,900 lm	A++/A+/A	18	2.7
Onplana D09 OTA22 2000-84026	64 582	51	40	2,000 lm	A++/A+/A	18	2.7
Onplana D09 OTA25 3000-83026	64 592	51	40	3,000 lm	A++/A+/A	28	2.7
Onplana D09 OTA25 3000-84026	64 590	51	40	3,100 lm	A++/A+/A	28	2.7

• IK02/0.2 J 650° C

INPLANA ONPLANA ACCESSORIES



Casting box

Reference	TOC	Description
Inplana C07 BE	64 560 00	Concrete casting box for Inplana C07
Inplana C09 BE	64 565 00	Concrete casting box for Inplana C09




600/625 mounting plates

Reference	TOC	Description
Inplana C07 MP 600	64 562 00	Mounting plate for module 600 for Inplana C07
Inplana C09 MP 600	64 567 00	Mounting plate for module 600 for Inplana C09
Inplana C07 MP 625	64 563 00	Mounting plate for module 625 for Inplana C07
Inplana C09 MP 625	64 568 00	Mounting plate for module 625 for Inplana C09



Plaster accessories

Reference	TOC	Description
Inplana C07 ZPF-T	64 558 00	Plaster frame for Inplana C07
Inplana C07 ZPF-T WR	64 559 00	Plaster frame with white reflector for Inplana C07
Inplana C09 ZPF-T	64 564 00	Plaster frame for Inplana C09



300/400 mounting plates

Reference	TOC	Description
Inplana C07 MP 300	64 561 00	Mounting plate (300 mm) for strip ceilings for Inplana C07
Inplana C09 MP 400	64 566 00	Mounting plate (400 mm) for strip ceilings for Inplana C09



Accessory set for achieving IP54 protection rating

Reference	TOC	Description
Onplana D07 ZIP54 01	69 756 00	Accessory set for achieving IP54 protection rating with surface-mounting
		to ceiling. Specifically for luminaires from the series Onplana D07.
Onplana D09 ZIP54 01	69 757 00	Accessory set for achieving IP54 protection rating with surface-mounting
		to ceiling. Specifically for luminaires from the series Onplana D09.



Wire suspension

Reference	TOC	Description
Onplana D07 ZS 3075/2000 01	68 216 00	3-point wire suspension, 3 x 0.75 mm² mains cable and white
		ceiling rose for suspension heights to 2.0 m for Onplana D07
Onplana D07 ZS 5075/2000 01	68 217 00	3-point wire suspension, 5 x 0.75 mm² mains cable and white
		ceiling rose for suspension heights to 2.0 m for Onplana D07
Onplana D09 ZS 3075/2000 01	68 218 00	3-point wire suspension, 3 x 0.75 mm² mains cable and white
		ceiling rose for suspension heights to 2.0 m for Onplana D09
Onplana D09 ZS 5075/2000 01	68 219 00	3-point wire suspension, 5 x 0.75 mm² mains cable and white
		ceiling rose for suspension heights to 2.0 m for Onplana D09

TRILUX GmbH & Co. KGHeidestraße · D-59759 Arnsberg
Postfach 19 60 · D-59753 Arnsberg
Tel. +49 29 32.3 01-0
Fax +49 29 32.3 01-3 75 ${\tt sales@trilux.com} \cdot {\tt www.trilux.com}$

TRILUX LIGHTING LIMITED
TRILUX HOUSE, Winsford Way
Boreham Interchange
Chelmsford, Essex
CM2 5PD
Tel. +44 1245 463463
Fax +44 1245 462646
info.co.uk@trilux.com · www.trilux.com